F COVID-19 Vaccination Uptake in Ireland Weekly Report

Week 48 2022 (week ending Sunday 4th December 2022)

Key highlights of % uptake to date:

•	Primary Course Completed (PCC):	65+ years: 99.9%
	as % of population	12+ years: 95.2%
		5+ years: 87.5%
•	1 st Booster as % of PCC popln:	65+ years: 95.2%
		12+ years: 76.8%
•	2 nd Booster as % of PCC popln:	65+ years: 74.5%
		12+ years: 26.1%
•	3 rd Booster as % of PCC popIn:	65+ years: 36.1%
		12+ years: 7.7%

Data relating to vaccinations are continually being updated as vaccinations take place and data cleaning is undertaken.

Data presented here relate solely to data extracted from HSE COVID-19 Integrated Information Services (IIS) data lake environment at the specified time, includes dose numbers received abroad

Slides prepared by the Health Protection Surveillance Centre 4th December 2022

Background



Authorised COVID-19 vaccines in Ireland are

- Comirnaty (Pfizer/BioNTech)
- Spikevax (formerly COVID-19 Vaccine Moderna)
- Vaxzevria (formerly COVID-19 Vaccine AstraZeneca)
- COVID-19 Vaccine Janssen
- Novavax-Nuvaxovid
- The primary vaccination programme commenced in
 - December 2020 for adults
 - August 2021 for 12-17 year olds
 - January 2022 for 5-11 year olds
- Booster doses were administered
 - 1st Booster November 2021 for adults
 - 1st Booster March 2022 for 12-17 year olds
 - 2nd Booster April 2022 for adults
 - 3rd Booster October 2022 for adults

Further information on vaccines recommended by the National Immunisation Advisory Committee (NIAC) is located at NIAC website <u>covid19.pdf (hse.ie)</u>

Methods for vaccination uptake calculation

- Data were provided by HSE Office of the Chief Information Officer (OCIO) based on data in the IIS data lake environment
- Data presented includes COVAX (COVID-19 vaccination information system) registered vaccinations and GP and pharmacy administered vaccinations
- Overall population uptake is calculated based on CSO population estimates* of 2021 (April 2021/H1)
 - n=4,963,363 total
 - n=4,634,508 for eligible 5+ year olds
 - n=4,152,710 for eligible 12+ year olds
 - n=3,745,527 for adults/18+ year olds
- Due to the estimated nature of the estimated total population sizes from the CSO in 2021 and some data quality issues a tolerance of + /- 2% should be applied to any age group uptake data
- Where county and/or age group calculation of estimated uptake exceeds 100% due to unidentified data quality issues or where the numerator exceeds the population estimate/denominator then the uptake will be rounded to 99.9% (unless otherwise indicated in the report)

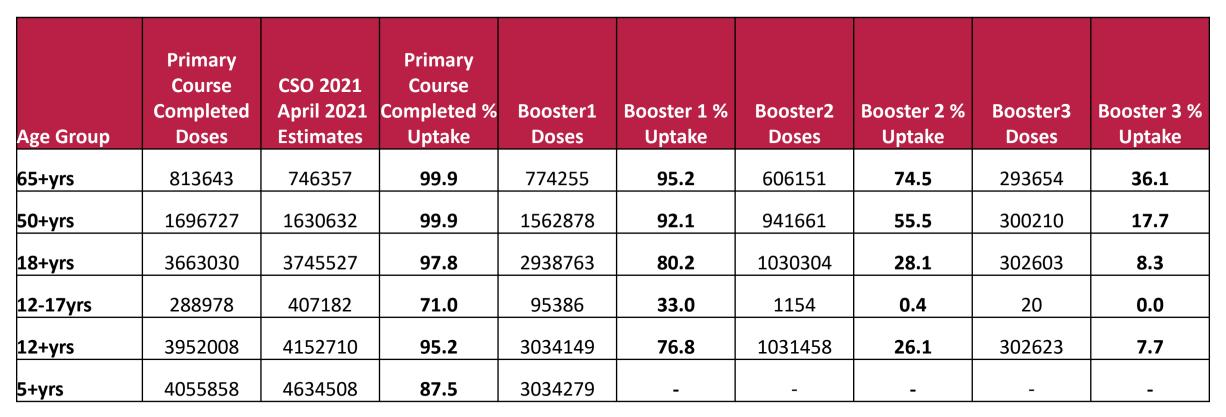
hps

Definitions



- **Primary course completed =** The number of people over 5 years of age who have completed their primary course (fully vaccinated = two doses of two dose vaccine plan or one dose of a single Janssen vaccine, including those who are immunocompromised and have received an extra, third (primary) dose, in order to complete this course)
- **1st Booster Dose** = The number of individuals who have completed a primary course and have received a 1st booster dose (includes 5-11 year olds with weakened immune systems (from 15/08/2022))
- **2nd Booster Dose** = The number of individuals who have completed their primary course and have received their 2nd booster dose i.e. those who are
 - aged 65 years or older
 - \circ immunocompromised and are 12 years of age or older
 - o aged 60-64 years (from 15/08/2022)
 - pregnant women at 16 weeks or later who have not already received a booster vaccine in their current pregnancy (from 15/08/2022)
 - aged 55-59 years (from 22/08/2022)
 - aged 50-54 years (from 29/08/2022)
 - aged 12-49 years who have an underlying medical condition or are residents of long-term care facilities (from 01/09/2022)
 - healthcare workers (from 01/10/2022)
- **3rd Booster Dose** = The number of individuals who have completed their primary course and have received their third booster dose (from 01/10/2022)

COVID-19 vaccination uptake of eligible population* by age group and vaccination status

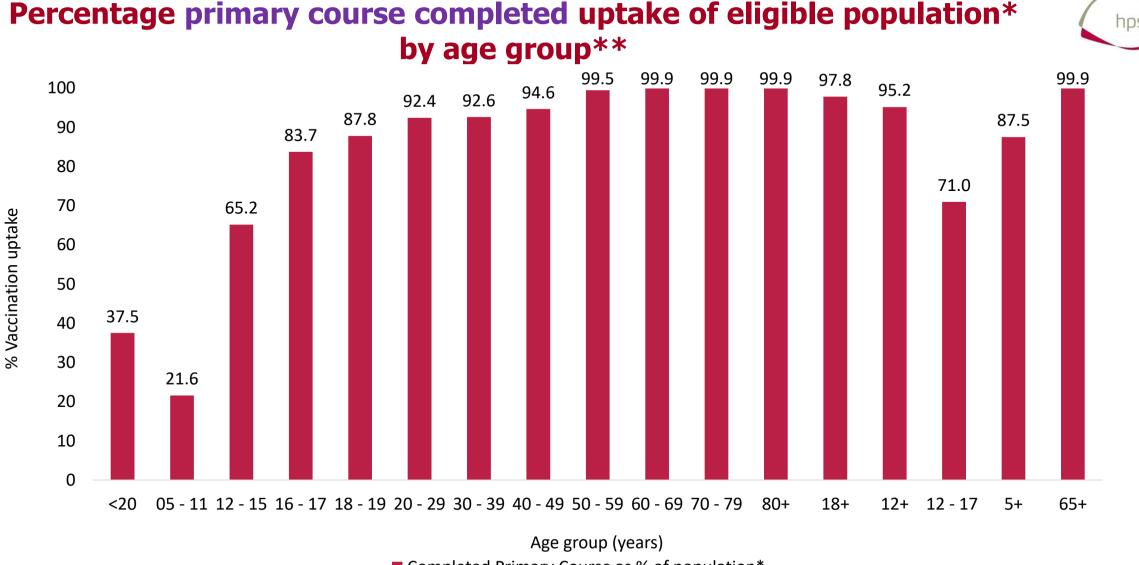


Where calculation of estimated uptake exceeds 100% due to unidentified data quality issues that the uptake will be rounded down to 99.9% §This is the same as the percentage of those who are fully vaccinated;

*Percentage is based on the proportion of those who have completed their primary course treatment

Booster 1 doses not currently recommended for all 5-11 years of age unless immunocompromised and age group not currently being offered booster 2 and 3 doses

hps



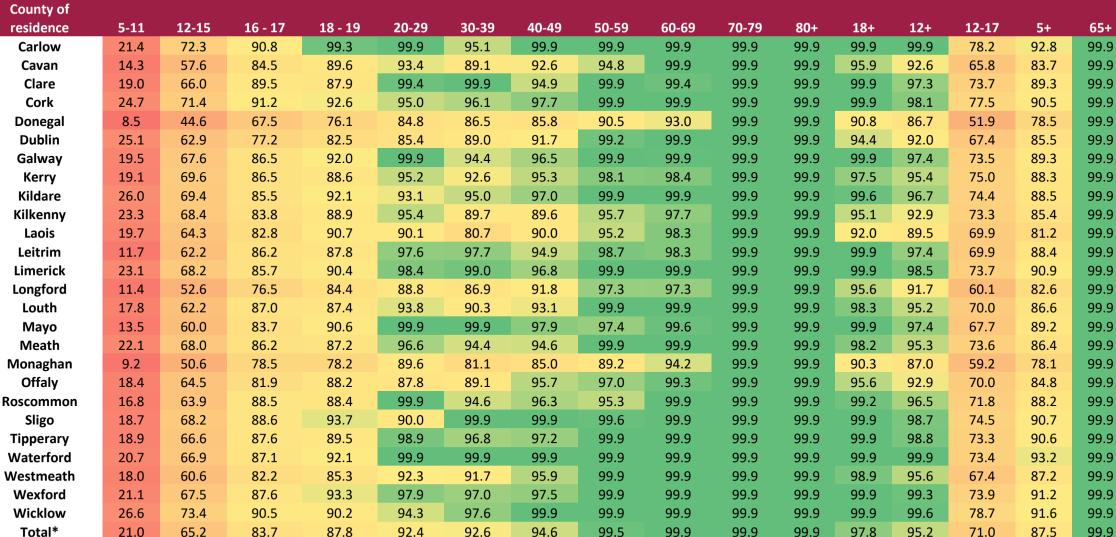
Completed Primary Course as % of population*

*Based on CSO/HIU 2021 April 2021/H1 estimates.

**Excludes vaccinations administered where age was not reported; Includes individuals resident in Northern Ireland and where county of residence was not reported Note: Where calculation of estimated uptake exceeds 100% due to unidentified data quality issues, the uptake will be rounded to 99.9%

Percentage COVID-19 vaccination uptake of eligible population*

for primary course completed by county of residence** and age group



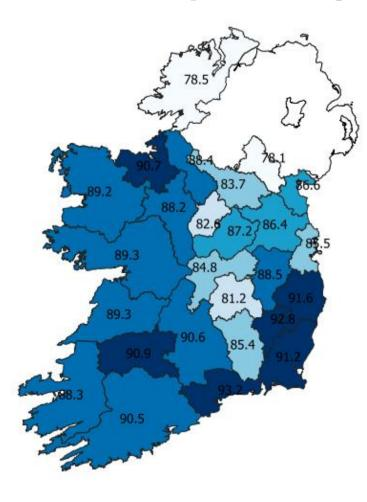
99.9

*Based on CSO/HIU 2021 April 2021/H1 estimates.

**Excludes vaccinations administered where age was not reported; Includes individuals resident in Northern Ireland and where county of residence was not reported Note: Where calculation of estimated uptake exceeds 100% due to unidentified data guality issues, the uptake will be rounded to 99.9%

hpsc

Percentage COVID-19 vaccination uptake of eligible population* for primary course completed by county of residence among those 5+ years of age **



% Uptake Among 5+ yr olds Primary Course Completed as a % of Estimated Population in 2021 78.1 - 80.6 80.6 - 83.1 83.1 - 85.6 85.6 - 88.2 88.2 - 90.7 90.7 - 93.2

*Based on CSO/HIU 2021 April 2021/H1 estimates **Excludes individuals resident in Northern Ireland or where county of residence was not reported

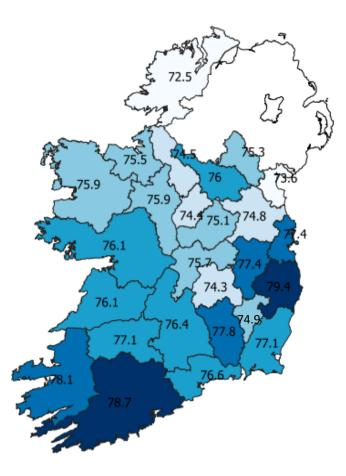
Percentage COVID-19 1st booster vaccination uptake of eligible

population* by county of residence** and age group

5-11 §	12-15	16 - 17	18 - 19	20-29	30-39	40-49	50-59	60-69	70-79	80+	18+	12+	12-17	5+	65+
0.1	19.2	47.4	58.7	59.0	66.0	76.5	87.5	93.6	96.7	94.4	78.9	74.9	29.6	73.1	95.6
0.8	21.4	47.1	60.5	59.2	66.3	78.1	87.6	93.1	96.3	93.0	79.7	76.0	31.5	74.5	94.9
0.1	18.9	44.8	59.2	61.0	66.4	77.5	86.9	93.2	96.0	92.7	80.1	76.1	29.2	74.4	94.9
0.2	25.8	53.2	67.0	66.4	71.9	80.9	89.1	93.9	96.2	93.4	82.3	78.7	35.7	76.5	95.2
0.4	16.3	36.4	46.9	51.5	59.8	72.6	83.1	90.5	94.1	92.0	75.7	72.5	24.6	71.7	93.0
0.0	28.5	53.6	61.3	63.9	70.6	79.2	88.2	93.9	96.4	93.8	80.1	77.4	37.4	75.2	95.3
0.1	19.2	47.8	60.8	60.6	69.1	79.0	87.1	92.7	96.4	93.3	79.7	76.1	29.8	74.4	94.9
0.0	24.9	49.7	59.2	60.6	69.1	78.9	87.6	93.8	96.6	93.1	81.6	78.1	34.1	76.6	95.2
0.1	26.6	52.9	64.4	63.1	70.4	80.8	90.6	95.4	97.2	93.6	81.3	77.4	36.0	74.7	96.2
0.3	20.8	49.3	62.5	63.6	69.3	79.8	89.2	94.6	97.5	94.7	81.9	77.8	31.2	75.6	96.1
0.3	19.8	46.4	57.6	59.5	66.3	77.6	87.3	94.1	96.5	93.0	78.8	74.3	29.4	72.2	95.4
0.0	16.0	35.7	50.9	55.5	59.8	74.5	86.4	93.6	95.3	91.2	78.6	74.5	23.8	73.5	94.4
0.1	23.0	49.9	63.9	63.3	68.7	78.6	87.7	93.5	96.1	93.1	80.5	77.1	32.8	75.1	94.9
0.0	14.3	35.3	47.2	54.7	65.1	75.9	85.5	94.8	96.1	94.4	78.4	74.4	22.7	73.3	95.7
0.2	22.2	46.0	52.6	55.7	64.1	74.9	85.5	92.7	96.2	94.6	77.2	73.6	31.5	71.9	95.5
0.1	15.8	40.3	54.7	58.3	64.8	76.8	86.1	92.3	95.6	92.5	79.5	75.9	25.7	74.7	94.3
0.1	23.4	48.1	58.2	59.1	66.3	77.8	88.8	94.7	97.2	93.6	79.1	74.8	32.3	72.5	96.0
0.0	15.8	42.9	52.4	56.9	63.0	77.8	88.1	94.1	95.9	93.8	79.1	75.3	26.8	74.3	95.2
0.5	19.2	47.2	61.2	60.5	64.6	78.4	88.3	93.5	96.2	92.1	79.7	75.7	29.6	73.9	94.9
0.1	15.8	40.3	53.8	58.6	65.5	77.4	86.4	93.2	96.3	93.6	79.9	75.9	25.5	74.4	95.1
0.5	16.7	43.6	54.7	58.3	66.8	77.2	86.1	90.1	95.8	93.2	79.3	75.5	26.6	74.0	93.8
0.1	20.5	46.0	58.6	60.4	66.2	77.2	86.7	93.6	96.3	93.2	80.1	76.4	30.2	74.8	95.0
0.3	22.1	47.6	59.1	60.8	68.5	77.9	87.6	93.1	96.6	93.3	80.1	76.6	31.8	74.9	94.9
0.0	17.7	41.8	54.8	57.4	65.6	77.7	87.4	94.3	96.6	93.4	78.8	75.1	26.9	73.4	95.4
0.2	20.0	48.5	60.7	60.9	66.9	79.2	87.9	94.7	96.7	93.9	81.0	77.1	30.8	75.3	95.7
0.1	27.4	55.2	66.6	64.7	71.8	81.4	90.6	95.9	96.9	94.3	83.3	79.4	37.3	76.9	96.2
0.0	0.0	50.0	85.7	53.3	68.5	80.5	79.2	86.0	98.0	99.9	73.4	73.0	37.5	72.8	99.9
-	0.0	0.0	18.2	32.3	35.8	54.9	54.0	75.9	67.4	54.0	54.0	53.7	0.0	53.7	62.2
0.1	23.5	49.2	60.3	61.9	68.8	78.7	87.9	93.7	96.3	93.4	80.2	76.8	33.0	74.8	95.2
	0.1 0.8 0.1 0.2 0.4 0.0 0.1 0.0 0.1 0.3 0.3 0.0 0.1 0.0 0.2 0.1 0.1 0.0 0.2 0.1 0.1 0.0 0.5 0.1 0.5 0.1 0.3 0.0 0.2 0.1 0.1 0.0 0.2 0.1 0.0 0.1 0.0 0.1 0.0 0.1 0.0 0.1 0.0 0.1 0.0 0.1 0.0 0.1 0.0 0.1 0.0 0.1 0.0 0.1 0.0 0.1 0.0 0.1 0.0 0.1 0.0 0.1 0.0 0.1 0.0 0.1 0.0 0.1 0.0 0.1 0.0 0.1 0.0 0.1 0.0 0.1 0.0 0.1 0.0 0.1 0.0 0.1 0.0 0.1 0.0 0.1 0.0 0.1 0.0 0.1 0.0 0.1 0.0 0.1 0.1	0.1 19.2 0.8 21.4 0.1 18.9 0.2 25.8 0.4 16.3 0.0 28.5 0.1 19.2 0.0 28.5 0.1 19.2 0.0 24.9 0.1 26.6 0.3 20.8 0.3 19.8 0.0 16.0 0.1 23.0 0.0 14.3 0.2 22.2 0.1 15.8 0.1 23.4 0.0 15.8 0.5 19.2 0.1 15.8 0.5 16.7 0.1 20.5 0.3 22.1 0.1 17.7 0.2 20.0 0.1 27.4 0.0 0.0	0.1 19.2 47.4 0.8 21.4 47.1 0.1 18.9 44.8 0.2 25.8 53.2 0.4 16.3 36.4 0.0 28.5 53.6 0.1 19.2 47.8 0.0 28.5 53.6 0.1 19.2 47.8 0.0 24.9 49.7 0.1 26.6 52.9 0.3 20.8 49.3 0.3 19.8 46.4 0.0 16.0 35.7 0.1 23.0 49.9 0.0 14.3 35.3 0.2 22.2 46.0 0.1 15.8 40.3 0.1 23.4 48.1 0.0 15.8 42.9 0.5 19.2 47.2 0.1 15.8 40.3 0.5 16.7 43.6 0.1 20.5 46.0 0.3 <th>5-11§ 12-15 16 - 17 18 - 19 0.1 19.2 47.4 58.7 0.8 21.4 47.1 60.5 0.1 18.9 44.8 59.2 0.2 25.8 53.2 67.0 0.4 16.3 36.4 46.9 0.0 28.5 53.6 61.3 0.1 19.2 47.8 60.8 0.0 24.9 49.7 59.2 0.1 26.6 52.9 64.4 0.3 20.8 49.3 62.5 0.3 19.8 46.4 57.6 0.0 16.0 35.7 50.9 0.1 23.0 49.9 63.9 0.1 23.0 49.9 63.9 0.1 23.0 49.9 63.9 0.1 15.8 40.3 54.7 0.1 23.4 48.1 58.2 0.0 15.8 42.9 52.4</th> <th>5-11§ 12-15 16-17 18-19 20-29 0.1 19.2 47.4 58.7 59.0 0.8 21.4 47.1 60.5 59.2 0.1 18.9 44.8 59.2 61.0 0.2 25.8 53.2 67.0 66.4 0.4 16.3 36.4 46.9 51.5 0.0 28.5 53.6 61.3 63.9 0.1 19.2 47.8 60.8 60.6 0.0 24.9 49.7 59.2 60.6 0.1 26.6 52.9 64.4 63.1 0.3 20.8 49.3 62.5 63.6 0.3 19.8 46.4 57.6 59.5 0.1 23.0 49.9 63.9 63.3 0.0 16.0 35.7 50.9 55.5 0.1 23.0 49.9 63.9 63.3 0.0 14.3 35.3 47.2 54.7</th> <th>5-11§ 12-15 16 - 17 18 - 19 20-29 30-39 0.1 19.2 47.4 58.7 59.0 66.0 0.8 21.4 47.1 60.5 59.2 66.3 0.1 18.9 44.8 59.2 61.0 66.4 0.2 25.8 53.2 67.0 66.4 71.9 0.4 16.3 36.4 46.9 51.5 59.8 0.0 28.5 53.6 61.3 63.9 70.6 0.1 19.2 47.8 60.8 60.6 69.1 0.1 26.6 52.9 64.4 63.1 70.4 0.3 20.8 49.3 62.5 63.6 69.3 0.3 19.8 46.4 57.6 59.5 59.8 0.1 23.0 49.9 63.9 63.3 68.7 0.0 16.0 35.7 50.9 55.5 59.8 0.1 23.0 49.9 <</th> <th>5-115 12-15 16-17 18-19 20-29 30-39 40-49 0.1 19.2 47.4 58.7 59.0 66.0 76.5 0.8 21.4 47.1 60.5 59.2 66.3 78.1 0.1 18.9 44.8 59.2 61.0 66.4 77.5 0.2 25.8 53.2 67.0 66.4 71.9 80.9 0.4 16.3 36.4 46.9 51.5 59.8 72.6 0.0 28.5 53.6 61.3 63.9 70.6 79.2 0.1 19.2 47.8 60.8 60.6 69.1 78.9 0.1 26.6 52.9 64.4 63.1 70.4 80.8 0.3 19.8 46.4 57.6 59.5 66.3 77.6 0.1 23.0 49.9 63.9 63.3 68.7 78.6 0.1 23.0 49.9 63.9 63.3 68.7</th> <th>5-115 12-15 16-17 18-19 20-29 30-39 40-49 50-59 0.1 19.2 47.4 58.7 59.0 66.0 76.5 87.5 0.8 21.4 47.1 60.5 59.2 66.3 78.1 87.6 0.1 18.9 44.8 59.2 61.0 66.4 77.5 86.9 0.2 25.8 53.2 67.0 66.4 71.9 80.9 89.1 0.4 16.3 36.4 46.9 51.5 59.8 72.6 83.1 0.0 28.5 53.6 61.3 63.9 70.6 79.2 88.2 0.1 19.2 47.8 60.8 60.6 69.1 78.9 87.6 0.1 26.6 52.9 64.4 63.1 70.4 80.8 99.2 0.3 19.8 46.4 57.6 59.5 69.3 77.6 87.3 0.0 16.0 35.7 50.9</th> <th>5-11§ 12-15 16-17 18-19 20-29 30-39 40-49 50-59 60-69 0.1 19.2 47.4 58.7 59.0 66.0 76.5 87.5 93.6 0.8 21.4 47.1 60.5 59.2 66.3 78.1 87.6 93.1 0.1 18.9 44.8 59.2 61.0 66.4 77.5 86.9 93.2 0.2 25.8 53.2 67.0 66.4 71.9 80.9 89.1 93.9 0.4 16.3 36.4 46.9 51.5 59.8 72.6 83.1 90.5 0.0 28.5 53.6 61.3 63.9 70.6 79.2 88.2 93.9 0.1 26.6 52.9 64.4 63.1 70.4 80.8 90.6 95.4 0.3 20.8 49.3 62.5 63.6 69.3 79.8 89.2 94.6 0.3 19.8 46.4 57.6</th> <th>5-115 12-15 16-17 18-19 20-29 30-39 40-49 50-59 60-69 70-79 0.1 19.2 47.4 58.7 59.0 66.0 76.5 87.5 93.6 96.7 0.8 21.4 47.1 60.5 59.2 66.3 78.1 87.6 93.1 96.3 0.1 18.9 44.8 59.2 61.0 66.4 77.5 86.9 93.2 96.0 0.2 25.8 53.2 67.0 66.4 71.9 80.9 89.1 93.9 96.2 0.4 16.3 36.4 46.9 51.5 59.8 72.6 83.1 90.5 94.1 0.0 28.5 53.6 61.3 63.9 70.6 79.2 88.2 93.9 96.4 0.1 19.2 47.8 60.8 60.6 69.1 78.9 87.6 93.8 96.6 0.1 26.6 52.9 64.4 63.1 <td< th=""><th>5-115 12-15 16-17 18-19 20-29 30-39 40-49 50-59 60-69 70-79 80+ 0.1 19.2 47.4 58.7 59.0 66.0 76.5 87.5 93.6 96.7 94.4 0.8 21.4 47.1 60.5 59.2 66.3 78.1 87.6 93.1 96.3 93.0 0.1 18.9 44.8 59.2 61.0 66.4 77.5 86.9 93.2 96.0 92.7 0.2 25.8 53.2 67.0 66.4 77.9 86.9 93.2 96.0 92.7 0.2 25.8 53.6 61.3 63.9 70.6 79.2 88.2 93.9 96.4 93.8 0.1 19.2 47.8 60.8 60.6 69.1 78.9 87.6 93.8 96.6 93.1 0.1 26.6 52.9 64.4 63.1 70.4 80.8 90.6 95.4 97.2</th><th>5-11§ 12-15 16-17 18-19 20-29 30-39 40-49 50-59 60-69 70-79 80+ 18+ 0.1 19.2 47.4 58.7 59.0 66.0 76.5 87.5 93.6 96.7 94.4 78.9 0.8 21.4 47.1 60.5 59.2 66.3 78.1 87.6 93.1 96.3 93.0 79.7 0.1 18.9 44.8 59.2 61.0 66.4 77.5 86.9 93.2 96.0 92.7 80.1 0.2 25.8 53.2 67.0 66.4 71.9 80.9 83.1 90.5 94.1 92.0 75.7 0.0 28.5 53.6 61.3 63.9 70.6 79.2 88.2 93.9 96.4 93.3 79.7 0.0 24.9 49.7 59.2 60.6 69.1 79.0 87.6 93.8 96.6 93.1 81.6 0.1 26.6 <</th><th>5-115 12-15 16 - 17 18 - 19 20-29 30-39 40-49 50-59 60-69 70-79 80+ 18+ 12+ 0.1 19.2 47.4 58.7 59.0 66.0 76.5 87.5 93.6 96.7 94.4 78.9 74.9 0.8 21.4 47.1 60.5 59.2 66.3 78.1 87.6 93.1 96.0 92.7 80.1 76.1 0.2 25.8 53.2 67.0 66.4 71.9 80.9 93.2 96.0 92.7 80.1 76.1 0.4 16.3 36.4 46.9 51.5 59.8 72.6 83.1 90.5 94.1 92.0 75.7 72.5 0.0 28.5 53.6 61.3 63.9 70.6 79.2 88.2 93.8 80.1 77.4 0.1 19.2 47.8 60.8 60.6 69.1 78.9 87.6 93.8 96.6 93.1 81.6</th><th>5-115 12-15 16-17 18-19 20-29 30-39 40-49 50-59 60-69 70-79 80+ 18+ 12+ 12-17 0.1 19.2 47.4 58.7 59.0 66.0 76.5 87.5 93.6 96.7 94.4 78.9 74.9 29.6 0.8 21.4 47.1 60.5 59.2 66.3 78.1 87.6 93.1 96.3 93.0 79.7 76.0 31.5 0.1 18.9 44.8 59.2 61.0 66.4 71.9 80.9 89.1 93.9 96.2 93.4 82.3 78.7 35.7 0.4 16.3 36.4 46.9 51.5 59.8 72.6 83.1 90.5 94.1 92.0 75.7 72.5 24.6 0.0 28.5 53.6 61.3 63.9 70.6 79.2 88.2 93.6 93.3 79.7 76.1 29.8 0.0 28.4 49.3</th><th>5-115 12-15 16-17 18-19 20-29 30-39 40-49 50-59 60-69 70-79 80+ 18+ 12+ 12-17 5+ 0.1 19.2 47.4 58.7 59.0 66.0 76.5 87.5 93.6 96.7 94.4 78.9 74.9 29.6 73.1 0.8 21.4 47.1 60.5 59.2 66.3 78.1 87.6 93.1 96.3 93.0 79.7 76.0 31.5 74.5 0.1 18.9 44.8 59.2 61.0 66.4 71.9 80.9 89.1 93.9 96.2 93.4 82.3 78.7 75.5 74.6 71.7 0.0 28.5 53.6 61.3 63.9 70.6 87.1 92.7 96.4 93.8 80.1 74.4 74.4 75.2 0.1 19.2 47.8 60.6 69.1 78.9 87.6 93.8 96.6 93.1 81.6 78.1</th></td<></th>	5-11§ 12-15 16 - 17 18 - 19 0.1 19.2 47.4 58.7 0.8 21.4 47.1 60.5 0.1 18.9 44.8 59.2 0.2 25.8 53.2 67.0 0.4 16.3 36.4 46.9 0.0 28.5 53.6 61.3 0.1 19.2 47.8 60.8 0.0 24.9 49.7 59.2 0.1 26.6 52.9 64.4 0.3 20.8 49.3 62.5 0.3 19.8 46.4 57.6 0.0 16.0 35.7 50.9 0.1 23.0 49.9 63.9 0.1 23.0 49.9 63.9 0.1 23.0 49.9 63.9 0.1 15.8 40.3 54.7 0.1 23.4 48.1 58.2 0.0 15.8 42.9 52.4	5-11§ 12-15 16-17 18-19 20-29 0.1 19.2 47.4 58.7 59.0 0.8 21.4 47.1 60.5 59.2 0.1 18.9 44.8 59.2 61.0 0.2 25.8 53.2 67.0 66.4 0.4 16.3 36.4 46.9 51.5 0.0 28.5 53.6 61.3 63.9 0.1 19.2 47.8 60.8 60.6 0.0 24.9 49.7 59.2 60.6 0.1 26.6 52.9 64.4 63.1 0.3 20.8 49.3 62.5 63.6 0.3 19.8 46.4 57.6 59.5 0.1 23.0 49.9 63.9 63.3 0.0 16.0 35.7 50.9 55.5 0.1 23.0 49.9 63.9 63.3 0.0 14.3 35.3 47.2 54.7	5-11§ 12-15 16 - 17 18 - 19 20-29 30-39 0.1 19.2 47.4 58.7 59.0 66.0 0.8 21.4 47.1 60.5 59.2 66.3 0.1 18.9 44.8 59.2 61.0 66.4 0.2 25.8 53.2 67.0 66.4 71.9 0.4 16.3 36.4 46.9 51.5 59.8 0.0 28.5 53.6 61.3 63.9 70.6 0.1 19.2 47.8 60.8 60.6 69.1 0.1 26.6 52.9 64.4 63.1 70.4 0.3 20.8 49.3 62.5 63.6 69.3 0.3 19.8 46.4 57.6 59.5 59.8 0.1 23.0 49.9 63.9 63.3 68.7 0.0 16.0 35.7 50.9 55.5 59.8 0.1 23.0 49.9 <	5-115 12-15 16-17 18-19 20-29 30-39 40-49 0.1 19.2 47.4 58.7 59.0 66.0 76.5 0.8 21.4 47.1 60.5 59.2 66.3 78.1 0.1 18.9 44.8 59.2 61.0 66.4 77.5 0.2 25.8 53.2 67.0 66.4 71.9 80.9 0.4 16.3 36.4 46.9 51.5 59.8 72.6 0.0 28.5 53.6 61.3 63.9 70.6 79.2 0.1 19.2 47.8 60.8 60.6 69.1 78.9 0.1 26.6 52.9 64.4 63.1 70.4 80.8 0.3 19.8 46.4 57.6 59.5 66.3 77.6 0.1 23.0 49.9 63.9 63.3 68.7 78.6 0.1 23.0 49.9 63.9 63.3 68.7	5-115 12-15 16-17 18-19 20-29 30-39 40-49 50-59 0.1 19.2 47.4 58.7 59.0 66.0 76.5 87.5 0.8 21.4 47.1 60.5 59.2 66.3 78.1 87.6 0.1 18.9 44.8 59.2 61.0 66.4 77.5 86.9 0.2 25.8 53.2 67.0 66.4 71.9 80.9 89.1 0.4 16.3 36.4 46.9 51.5 59.8 72.6 83.1 0.0 28.5 53.6 61.3 63.9 70.6 79.2 88.2 0.1 19.2 47.8 60.8 60.6 69.1 78.9 87.6 0.1 26.6 52.9 64.4 63.1 70.4 80.8 99.2 0.3 19.8 46.4 57.6 59.5 69.3 77.6 87.3 0.0 16.0 35.7 50.9	5-11§ 12-15 16-17 18-19 20-29 30-39 40-49 50-59 60-69 0.1 19.2 47.4 58.7 59.0 66.0 76.5 87.5 93.6 0.8 21.4 47.1 60.5 59.2 66.3 78.1 87.6 93.1 0.1 18.9 44.8 59.2 61.0 66.4 77.5 86.9 93.2 0.2 25.8 53.2 67.0 66.4 71.9 80.9 89.1 93.9 0.4 16.3 36.4 46.9 51.5 59.8 72.6 83.1 90.5 0.0 28.5 53.6 61.3 63.9 70.6 79.2 88.2 93.9 0.1 26.6 52.9 64.4 63.1 70.4 80.8 90.6 95.4 0.3 20.8 49.3 62.5 63.6 69.3 79.8 89.2 94.6 0.3 19.8 46.4 57.6	5-115 12-15 16-17 18-19 20-29 30-39 40-49 50-59 60-69 70-79 0.1 19.2 47.4 58.7 59.0 66.0 76.5 87.5 93.6 96.7 0.8 21.4 47.1 60.5 59.2 66.3 78.1 87.6 93.1 96.3 0.1 18.9 44.8 59.2 61.0 66.4 77.5 86.9 93.2 96.0 0.2 25.8 53.2 67.0 66.4 71.9 80.9 89.1 93.9 96.2 0.4 16.3 36.4 46.9 51.5 59.8 72.6 83.1 90.5 94.1 0.0 28.5 53.6 61.3 63.9 70.6 79.2 88.2 93.9 96.4 0.1 19.2 47.8 60.8 60.6 69.1 78.9 87.6 93.8 96.6 0.1 26.6 52.9 64.4 63.1 <td< th=""><th>5-115 12-15 16-17 18-19 20-29 30-39 40-49 50-59 60-69 70-79 80+ 0.1 19.2 47.4 58.7 59.0 66.0 76.5 87.5 93.6 96.7 94.4 0.8 21.4 47.1 60.5 59.2 66.3 78.1 87.6 93.1 96.3 93.0 0.1 18.9 44.8 59.2 61.0 66.4 77.5 86.9 93.2 96.0 92.7 0.2 25.8 53.2 67.0 66.4 77.9 86.9 93.2 96.0 92.7 0.2 25.8 53.6 61.3 63.9 70.6 79.2 88.2 93.9 96.4 93.8 0.1 19.2 47.8 60.8 60.6 69.1 78.9 87.6 93.8 96.6 93.1 0.1 26.6 52.9 64.4 63.1 70.4 80.8 90.6 95.4 97.2</th><th>5-11§ 12-15 16-17 18-19 20-29 30-39 40-49 50-59 60-69 70-79 80+ 18+ 0.1 19.2 47.4 58.7 59.0 66.0 76.5 87.5 93.6 96.7 94.4 78.9 0.8 21.4 47.1 60.5 59.2 66.3 78.1 87.6 93.1 96.3 93.0 79.7 0.1 18.9 44.8 59.2 61.0 66.4 77.5 86.9 93.2 96.0 92.7 80.1 0.2 25.8 53.2 67.0 66.4 71.9 80.9 83.1 90.5 94.1 92.0 75.7 0.0 28.5 53.6 61.3 63.9 70.6 79.2 88.2 93.9 96.4 93.3 79.7 0.0 24.9 49.7 59.2 60.6 69.1 79.0 87.6 93.8 96.6 93.1 81.6 0.1 26.6 <</th><th>5-115 12-15 16 - 17 18 - 19 20-29 30-39 40-49 50-59 60-69 70-79 80+ 18+ 12+ 0.1 19.2 47.4 58.7 59.0 66.0 76.5 87.5 93.6 96.7 94.4 78.9 74.9 0.8 21.4 47.1 60.5 59.2 66.3 78.1 87.6 93.1 96.0 92.7 80.1 76.1 0.2 25.8 53.2 67.0 66.4 71.9 80.9 93.2 96.0 92.7 80.1 76.1 0.4 16.3 36.4 46.9 51.5 59.8 72.6 83.1 90.5 94.1 92.0 75.7 72.5 0.0 28.5 53.6 61.3 63.9 70.6 79.2 88.2 93.8 80.1 77.4 0.1 19.2 47.8 60.8 60.6 69.1 78.9 87.6 93.8 96.6 93.1 81.6</th><th>5-115 12-15 16-17 18-19 20-29 30-39 40-49 50-59 60-69 70-79 80+ 18+ 12+ 12-17 0.1 19.2 47.4 58.7 59.0 66.0 76.5 87.5 93.6 96.7 94.4 78.9 74.9 29.6 0.8 21.4 47.1 60.5 59.2 66.3 78.1 87.6 93.1 96.3 93.0 79.7 76.0 31.5 0.1 18.9 44.8 59.2 61.0 66.4 71.9 80.9 89.1 93.9 96.2 93.4 82.3 78.7 35.7 0.4 16.3 36.4 46.9 51.5 59.8 72.6 83.1 90.5 94.1 92.0 75.7 72.5 24.6 0.0 28.5 53.6 61.3 63.9 70.6 79.2 88.2 93.6 93.3 79.7 76.1 29.8 0.0 28.4 49.3</th><th>5-115 12-15 16-17 18-19 20-29 30-39 40-49 50-59 60-69 70-79 80+ 18+ 12+ 12-17 5+ 0.1 19.2 47.4 58.7 59.0 66.0 76.5 87.5 93.6 96.7 94.4 78.9 74.9 29.6 73.1 0.8 21.4 47.1 60.5 59.2 66.3 78.1 87.6 93.1 96.3 93.0 79.7 76.0 31.5 74.5 0.1 18.9 44.8 59.2 61.0 66.4 71.9 80.9 89.1 93.9 96.2 93.4 82.3 78.7 75.5 74.6 71.7 0.0 28.5 53.6 61.3 63.9 70.6 87.1 92.7 96.4 93.8 80.1 74.4 74.4 75.2 0.1 19.2 47.8 60.6 69.1 78.9 87.6 93.8 96.6 93.1 81.6 78.1</th></td<>	5-115 12-15 16-17 18-19 20-29 30-39 40-49 50-59 60-69 70-79 80+ 0.1 19.2 47.4 58.7 59.0 66.0 76.5 87.5 93.6 96.7 94.4 0.8 21.4 47.1 60.5 59.2 66.3 78.1 87.6 93.1 96.3 93.0 0.1 18.9 44.8 59.2 61.0 66.4 77.5 86.9 93.2 96.0 92.7 0.2 25.8 53.2 67.0 66.4 77.9 86.9 93.2 96.0 92.7 0.2 25.8 53.6 61.3 63.9 70.6 79.2 88.2 93.9 96.4 93.8 0.1 19.2 47.8 60.8 60.6 69.1 78.9 87.6 93.8 96.6 93.1 0.1 26.6 52.9 64.4 63.1 70.4 80.8 90.6 95.4 97.2	5-11§ 12-15 16-17 18-19 20-29 30-39 40-49 50-59 60-69 70-79 80+ 18+ 0.1 19.2 47.4 58.7 59.0 66.0 76.5 87.5 93.6 96.7 94.4 78.9 0.8 21.4 47.1 60.5 59.2 66.3 78.1 87.6 93.1 96.3 93.0 79.7 0.1 18.9 44.8 59.2 61.0 66.4 77.5 86.9 93.2 96.0 92.7 80.1 0.2 25.8 53.2 67.0 66.4 71.9 80.9 83.1 90.5 94.1 92.0 75.7 0.0 28.5 53.6 61.3 63.9 70.6 79.2 88.2 93.9 96.4 93.3 79.7 0.0 24.9 49.7 59.2 60.6 69.1 79.0 87.6 93.8 96.6 93.1 81.6 0.1 26.6 <	5-115 12-15 16 - 17 18 - 19 20-29 30-39 40-49 50-59 60-69 70-79 80+ 18+ 12+ 0.1 19.2 47.4 58.7 59.0 66.0 76.5 87.5 93.6 96.7 94.4 78.9 74.9 0.8 21.4 47.1 60.5 59.2 66.3 78.1 87.6 93.1 96.0 92.7 80.1 76.1 0.2 25.8 53.2 67.0 66.4 71.9 80.9 93.2 96.0 92.7 80.1 76.1 0.4 16.3 36.4 46.9 51.5 59.8 72.6 83.1 90.5 94.1 92.0 75.7 72.5 0.0 28.5 53.6 61.3 63.9 70.6 79.2 88.2 93.8 80.1 77.4 0.1 19.2 47.8 60.8 60.6 69.1 78.9 87.6 93.8 96.6 93.1 81.6	5-115 12-15 16-17 18-19 20-29 30-39 40-49 50-59 60-69 70-79 80+ 18+ 12+ 12-17 0.1 19.2 47.4 58.7 59.0 66.0 76.5 87.5 93.6 96.7 94.4 78.9 74.9 29.6 0.8 21.4 47.1 60.5 59.2 66.3 78.1 87.6 93.1 96.3 93.0 79.7 76.0 31.5 0.1 18.9 44.8 59.2 61.0 66.4 71.9 80.9 89.1 93.9 96.2 93.4 82.3 78.7 35.7 0.4 16.3 36.4 46.9 51.5 59.8 72.6 83.1 90.5 94.1 92.0 75.7 72.5 24.6 0.0 28.5 53.6 61.3 63.9 70.6 79.2 88.2 93.6 93.3 79.7 76.1 29.8 0.0 28.4 49.3	5-115 12-15 16-17 18-19 20-29 30-39 40-49 50-59 60-69 70-79 80+ 18+ 12+ 12-17 5+ 0.1 19.2 47.4 58.7 59.0 66.0 76.5 87.5 93.6 96.7 94.4 78.9 74.9 29.6 73.1 0.8 21.4 47.1 60.5 59.2 66.3 78.1 87.6 93.1 96.3 93.0 79.7 76.0 31.5 74.5 0.1 18.9 44.8 59.2 61.0 66.4 71.9 80.9 89.1 93.9 96.2 93.4 82.3 78.7 75.5 74.6 71.7 0.0 28.5 53.6 61.3 63.9 70.6 87.1 92.7 96.4 93.8 80.1 74.4 74.4 75.2 0.1 19.2 47.8 60.6 69.1 78.9 87.6 93.8 96.6 93.1 81.6 78.1

* Uptake is based on the proportion who have completed their primary course treatment **Includes individuals resident in Northern Ireland and where county of residence was not reported Where calculation of estimated uptake exceeds 100% due to unidentified data quality issues or where the numerator exceeds the population estimate/denominator, the uptake has been rounded to 99.9%

Percentage COVID-19 vaccination uptake of eligible population* for 1st booster by county of residence among those 12+ years of age**



% Uptake Among 12+ yr olds Booster 1 Dose Received as a % of Population Completed Primary Course Treatment 72.5 - 73.7 73.7 - 74.8 74.8 - 76.0 76.0 - 77.1

77.1 - 78.3

* Uptake is based on the proportion who have completed their primary course treatment **Excludes individuals resident in Northern Ireland or where county of residence was not reported

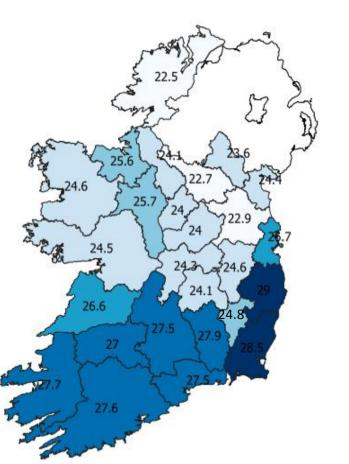
Percentage COVID-19 2nd booster vaccination uptake of eligible

population* by county of residence** and age group

	population by county								-3-	3.01				
County of residence	12-15	16 - 17	18 - 19	20-29	30-39	40-49	50-59	60-69	70-79	80+	18+	12+	12-17	65+
Carlow	0.2	0.4	1.0	2.1	3.6	6.5	30.3	56.1	76.5	74.9	26.9	24.8	0.3	73.2
Cavan	0.2	0.7	0.5	1.4	2.8	4.2	22.4	49.7	73.2	71.5	24.6	22.7	0.4	69.2
Clare	0.2	0.5	0.9	1.7	3.8	5.4	30.8	56.6	76.8	72.8	28.9	26.6	0.3	73.4
Cork	0.4	0.9	1.6	2.9	5.5	8.5	36.1	61.1	79.3	75.7	29.8	27.6	0.6	76.2
Donegal	0.1	0.4	0.6	1.4	2.4	3.9	20.2	44.3	64.9	65.7	24.0	22.5	0.2	62.4
Dublin	0.2	0.7	1.1	2.5	5.1	7.2	39.3	64.7	82.2	77.8	28.4	26.7	0.4	78.9
Galway	0.3	0.7	1.2	2.4	4.7	6.6	29.5	53.8	76.2	73.6	26.4	24.5	0.4	72.3
Kerry	0.2	0.7	1.3	1.9	4.4	6.1	28.5	55.2	75.7	72.6	29.9	27.7	0.4	72.4
Kildare	0.2	0.5	1.0	2.3	4.8	6.1	36.3	62.9	81.1	75.8	26.9	24.6	0.3	77.9
Kilkenny	0.3	0.7	0.9	2.2	4.9	7.2	35.3	58.6	81.4	76.3	30.3	27.9	0.4	77.0
Laois	0.2	0.3	0.9	2.5	4.9	7.1	31.2	56.2	78.4	75.7	26.5	24.1	0.2	74.3
Leitrim	0.2	0.3	0.9	1.3	2.9	4.1	23.8	45.3	67.1	62.1	26.0	24.1	0.2	62.7
Limerick	0.3	0.7	1.4	2.1	4.6	7.2	33.0	59.8	78.6	74.9	29.0	27.0	0.4	75.4
Longford	0.1	0.1	0.6	1.5	3.0	4.8	22.7	48.4	74.0	73.0	25.8	24.0	0.1	70.0
Louth	0.2	0.4	0.8	1.8	4.0	5.9	28.9	56.0	75.4	73.3	26.5	24.4	0.3	72.5
Мауо	0.2	0.5	0.8	2.0	3.7	5.5	22.3	45.6	69.1	68.8	26.4	24.6	0.3	65.3
Meath	0.2	0.5	1.2	1.9	4.1	5.1	31.3	57.8	77.1	74.1	25.2	22.9	0.3	73.7
Monaghan	0.2	0.6	0.5	1.4	2.3	4.0	25.7	48.8	70.8	70.0	25.4	23.6	0.3	67.4
Offaly	0.1	0.4	0.7	1.7	3.6	6.3	27.4	53.8	75.1	71.3	26.4	24.3	0.2	71.3
Roscommon	0.4	0.4	1.5	1.7	3.7	5.8	24.6	49.3	74.6	71.5	27.7	25.7	0.4	70.0
Sligo	0.3	0.7	1.3	1.7	3.7	6.2	26.5	49.1	73.0	70.3	27.5	25.6	0.4	68.2
Tipperary	0.3	0.7	1.5	2.0	4.0	6.4	29.6	56.1	77.9	76.0	29.7	27.5	0.4	74.4
Waterford	0.3	0.9	1.2	2.4	4.9	8.0	33.8	58.0	77.9	74.8	29.6	27.5	0.6	74.0
Westmeath	0.1	0.5	0.9	1.9	3.3	5.5	27.6	52.9	76.0	72.0	25.8	24.0	0.2	71.5
Wexford	0.3	0.7	1.2	1.9	3.9	6.2	34.5	61.7	79.0	75.3	30.8	28.5	0.4	76.1
Wicklow	0.2	1.0	1.3	2.8	5.3	7.0	39.6	64.0	82.3	77.4	31.7	29.0	0.5	78.9
Northern Ireland	0.0	0.0	0.0	3.3	7.3	9.8	26.4	44.0	82.0	78.9	18.8	18.6	0.0	80.5
NULL	0.0	0.0	9.1	6.3	8.8	26.4	43.5	63.5	50.4	64.4	42.7	42.4	0.0	60.6
Total incl NI, Null County	0.2	0.7	1.1	2.3	4.6	6.7	33.2	58.4	77.9	74.6	28.1	26.1	0.4	74.5

* Uptake is based on the proportion who have completed their primary course treatment **Includes individuals resident in Northern Ireland and where county of residence was not reported Where calculation of estimated uptake exceeds 100% due to unidentified data quality issues or where the numerator exceeds the population estimate/denominator, the uptake has been rounded to 99.9%

Percentage COVID-19 vaccination uptake of eligible population* for 2nd booster by county of residence among those 12+ years of age**



% Uptake Among 12+ yr olds Booster 2 Dose Received as a % of Population Completed Primary Course Treatment
22.5 - 23.6
23.6 - 24.7
24.7 - 25.7
25.7 - 26.8
26.8 - 27.9
27.9 - 29

* Uptake is based on the proportion who have completed their primary course treatment **Excludes individuals resident in Northern Ireland or where county of residence was not reported

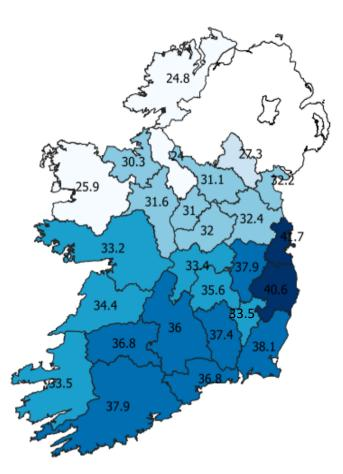
Percentage COVID-19 3rd booster vaccination uptake of eligible

population* by county of residence** and age group

County of residence	12-15	16 - 17	18 - 19	20-29	30-39	40-49	50-59	60-69	70-79	80+	18+	12+	12-17	65+
Carlow	0.0	0.0	0.0	0.0	0.1	0.1	0.6	12.7	35.7	38.1	7.6	7.0	0.0	33.5
Cavan	0.0	0.0	0.0	0.0	0.1	0.1	0.3	10.8	34.2	36.5	7.5	6.9	0.0	31.1
Clare	0.0	0.0	0.0	0.1	0.1	0.2	0.4	13.3	38.3	36.0	8.6	8.0	0.0	34.4
Cork	0.0	0.0	0.1	0.0	0.2	0.4	0.7	15.0	41.4	40.2	8.7	8.1	0.0	37.9
Donegal	0.0	0.0	0.0	0.0	0.0	0.1	0.2	9.1	26.8	28.3	6.7	6.3	0.0	24.8
Dublin	0.0	0.0	0.0	0.0	0.1	0.2	0.5	16.2	45.5	43.9	8.5	8.0	0.0	41.7
Galway	0.0	0.0	0.0	0.0	0.1	0.2	0.5	12.7	36.8	36.2	7.6	7.1	0.0	33.2
Kerry	0.0	0.0	0.0	0.0	0.2	0.2	0.5	13.1	36.8	36.3	9.2	8.5	0.0	33.5
Kildare	0.0	0.0	0.0	0.0	0.1	0.2	0.3	14.8	42.7	37.7	7.1	6.5	0.0	37.9
Kilkenny	0.0	0.0	0.0	0.0	0.1	0.2	0.5	13.7	42.0	39.9	9.0	8.2	0.0	37.4
Laois	0.0	0.0	0.0	0.0	0.0	0.2	0.4	12.8	39.6	40.1	7.3	6.7	0.0	35.6
Leitrim	0.0	0.0	0.0	0.0	0.1	0.1	0.2	9.1	28.0	23.8	6.9	6.4	0.0	24.0
Limerick	0.0	0.0	0.0	0.0	0.2	0.4	0.8	15.2	39.9	39.0	8.9	8.3	0.0	36.8
Longford	0.0	0.0	0.0	0.0	0.1	0.2	0.7	11.3	34.4	36.0	8.2	7.6	0.0	31.0
Louth	0.0	0.0	0.0	0.0	0.1	0.1	0.2	12.1	35.4	35.0	7.2	6.7	0.0	32.2
Мауо	0.0	0.0	0.0	0.0	0.1	0.3	0.5	9.2	28.2	31.1	7.4	6.9	0.0	25.9
Meath	0.0	0.0	0.0	0.0	0.1	0.1	0.3	11.9	35.5	35.9	6.3	5.7	0.0	32.4
Monaghan	0.0	0.0	0.0	0.0	0.1	0.2	0.3	10.5	29.4	30.6	7.0	6.5	0.0	27.3
Offaly	0.0	0.0	0.0	0.0	0.1	0.2	0.5	12.5	37.2	35.7	7.8	7.2	0.0	33.4
Roscommon	0.0	0.0	0.1	0.0	0.0	0.2	0.5	11.5	35.2	36.4	8.7	8.0	0.0	31.6
Sligo	0.0	0.0	0.0	0.0	0.1	0.1	0.4	11.3	33.5	33.4	8.1	7.5	0.0	30.3
Tipperary	0.0	0.0	0.1	0.0	0.1	0.3	0.7	13.7	39.4	40.2	9.4	8.7	0.0	36.0
Waterford	0.0	0.0	0.1	0.1	0.1	0.2	0.7	14.0	41.2	38.8	9.0	8.3	0.0	36.8
Westmeath	0.0	0.0	0.0	0.0	0.1	0.2	0.5	11.4	36.9	34.0	7.4	6.8	0.0	32.0
Wexford	0.0	0.0	0.0	0.0	0.1	0.1	0.4	14.5	42.1	40.0	9.5	8.7	0.0	38.1
Wicklow	0.0	0.0	0.0	0.1	0.1	0.2	0.4	16.1	44.7	41.0	9.3	8.5	0.0	40.6
Northern Ireland	0.0	0.0	0.0	0.0	0.6	0.6	0.0	4.0	26.0	52.6	3.5	3.4	0.0	32.5
NULL	0.0	0.0	0.0	0.0	0.0	0.0	0.0	13.1	17.8	20.7	10.0	9.9	0.0	20.4
Total incl NI, Null County	0.0	0.0	0.0	0.0	0.1	0.2	0.5	13.9	39.6	38.7	8.3	7.7	0.0	36.1

* Uptake is based on the proportion who have completed their primary course treatment **Includes individuals resident in Northern Ireland and where county of residence was not reported Where calculation of estimated uptake exceeds 100% due to unidentified data quality issues or where the numerator exceeds the population estimate/denominator, the uptake has been rounded to 99.9%

Percentage COVID-19 vaccination uptake of eligible population* for 3rd booster by county of residence among those 65+ years of age**



% Uptake Among 65+ yr olds Booster 3 Dose Received as a % of Population Completed Primary Course Treatment 24 - 26.9 26.9 - 29.9 29.9 - 32.9 32.9 - 35.8 35.8 - 38.8 38.8 - 41.7

* Uptake is based on the proportion who have completed their primary course treatment **Excludes individuals resident in Northern Ireland or where county of residence was not reported hns

Cumulative weekly uptake of most recent vaccination dose by booster vaccination status among registered and vaccinated individuals who have completed their primary course treatment



60.0 Jan 2022 Primary Dec 2020 Primary **Jptake by Current Vaccination Status** Vaccination Progamme Starts Vaccination Progamme Starts for 5-11 vr olds 50.0 for adults (Wk 1. 2022) Oct 2022 3rd booster August 2021 Primary 40 0 Nov 2021 1st Booster Apr 2022 2nd booster Starts for Adults Vaccination Progamme Starts Starts for Adults Starts for Adults for 12-17 yr olds (Wk 31, 2021) (Wk 39, 2022) (Wk 44, 2021) 30.0 (Wk 14. 2022) 20.0 10.0 0.0 1-W01-2021-W03 2021-W01-2021-W05 ഹ 2021-W01-2021-W19 2021-W01-2021-W29 2021-W01-2021-W35 1-W01-2021-W43 2021-W01-2021-W45 2021-W01-2021-W49 2021-W01-2022-W03 2021-W01-2022-W05 2021-W01-2022-W13 2021-W01-2022-W15 1-W01-2022-W19 1-W01-2022-W25 2021-W01-2022-W29 2021-W01-2022-W39 2021-W01-2022-W45 2021-W01 2021-W01-2021-W07 1-W01-2021-W09 2021-W01-2021-W11 2021-W01-2021-W13 2021-W01-2021-W17 2021-W01-2021-W21 2021-W01-2021-W23 2021-W01-2021-W25 2021-W01-2021-W27 1-W01-2021-W31 2021-W01-2021-W33 2021-W01-2021-W39 2021-W01-2021-W41 2021-W01-2021-W51 2021-W01-2022-W01 2021-W01-2022-W09 2021-W01-2022-W11 2021-W01-2022-W17 2021-W01-2022-W21 2021-W01-2022-W23 2021-W01-2022-W27 2021-W01-2022-W31 2021-W01-2022-W33 2021-W01-2022-W35 2021-W01-2022-W37 2021-W01-2022-W41 1-W01-2021-W37 2021-W01-2021-W47 2021-W01-2022-W07 2021-W01-2022-W47 2021-W01-2021-W1 1-W01-2022-W4 202 202 202 202 202 202 202 202 Week Number ---- Primary Course Completed Booster 1 Booster 2 Booster 3

Primary course completed (see vaccination status definition)

Cumulative Estimate

%

Percentages based on where last date vaccination date is known

Percentage PCC uptake based on CSO/HIU 2021 April 2021/H1 estimates

Percentage booster doses 1, 2, 3 uptake based on those populaton who have completed their primary course treatment only

Acknowledgements



Sincere thanks to the following for providing the data for this report:

- National Immunisation Office (NIO)
- Office of the Chief Information Officer (OCIO)
- HSE Integrated Information Services (IIS) and COVAX Implementation team of Salesforce, IBM, PWC, EY
- HSE procurement/acute hospitals/CHOs/vaccinating teams and administrators/IT staff
- HSE Health Intelligence, Strategic Planning & Transformation Unit



@hpscireland



@hpscireland



